elumière

BY BIRKDALE 12V GARDEN LIGHTING SYSTEM

HOW DOES YOUR GARDEN **GLOW**?

COMPLETE YOUR GARDEN LIGHTING IN **3 EASY STEPS NO ELECTRICIAN REQUIRED**

BIRKDALESALES.COM

THE RANGE

COMPLETE YOUR GARDEN LIGHTING IN 3 EASY STEPS.

0000	GARDEN DECK LIGHT KIT WARM WHITE / STAINLESS STEEL / 1W LED	PAGE 10
	GARDEN SPOTLIGHT KIT	PAGE 11
STEP 1 select your Lights	GARDEN SPOTLIGHT WARM WHITE / 2W LED (SMALL) / 3W LED (LARGE) / 2W STAINLESS STEEL	PAGE 12
	GARDEN BOLLARD WARM WHITE / BLACK / STAINLESS STEEL / 3W LED	PAGE 14
	DECK LIGHT WARM WHITE / 1W LED (PACK 4) / 2W LED (LARGE)	PAGE 16
STEP 2 CHOOSE YOUR CONNECTORS 5 CABLES	CABLES & CONNECTORS 0.2M / 1M / 2M / 5M / 10M CABLES / T-PIECE CONNECTORS	PAGE 18
	AUTOMATIC LIGHT SENSOR AUTOMATICALLY TURN YOUR LIGHTS ON & OFF	PAGE 19
STEP 3 GRAB A TRANSFORMER	OUTDOOR TRANSFORMER 72W / 6000MA TRANSFORMER	PAGE 20
CCESSORIES customise vour system	BULBS WARM WHITE / COOL WHITE	PAGE 22
ACCES	LENSES BLUE / GREEN / RED	PAGE 24

DID YOU KNOW?

IT'S NICE TO ENJOY YOUR GARDEN BY DAY, BUT WHY NOT GET THE MOST OUT OF YOUR OUTDOOR SPACE WITH SOME CLEVER HOME GARDENING LIGHTING IDEAS.

THERE'S MORE TO GARDEN LIGHTING THAN AN AUTOMATIC FLOOD LIGHT THAT IS TRIGGERED BY YOUR DOG OR CAT AT ALL HOURS OF THE NIGHT.

SHADOW LIGHTING EFFECTS

A good example of using light is to highlight one feature to bring out another, such as illuminating a statue or figurine also creates a shadow onto a fence. Using a spot light pointing upwards can highlight a row of flowers or plants, whilst also lighting a tree behind. You can position the lights at many angles to achieve this result, experiment during the day first as you can clearly see the important parts of your garden.

PATHWAY & DRIVEWAY LIGHTING


Adding outdoor lighting along paths and walkways can help to extenuate the edges of the path, but also illuminate plants in the garden next to it. The ideal light fitting for this is the spotlight or low level bollard which is designed to push the light downward and reduce glare. Your main driveway is an ideal place to use in ground or deck lights which show a direct route to the house entrance and can be used in conjunction with bollard lights for extra security and effect.

HOW DOES YOUR GARDEN GLOW?

Lighting decking areas can add a finishing touch to the look, and create an almost fairytale ambiance. They take a little more work to fit them and install but the finished result is one of the best around, and will really set your garden apart from the rest. Using LED in the decking is ideal as the lamp produces very little heat and will be safe to touch for children. GARDEN UP-LIGHTING IDEAS Using a bit of natural height can help to expose more of your garden, and it

LIGHTING A DECKING **OR PATIO AREA**

also helps with security. This way you can bring the illusion of extra height by aiming the beam at other branches.



CONNEXT

GARDEN LIGHTING SYSTEM

- No electrician required* to install
- Easiest 12V Garden Lighting System on the market
- Up to 12 Lights per transformer any configuration
- No output variance
- Water resistant lighting
- Waterproof transformer
- 2 Year Warranty
- Whenever you see the CONNEXT logo, you know this item will be compatible with your system

'CONNEXT' IS A PLUG 'N' PLAY GARDEN LIGHTING SYSTEM THAT IS SO SIMPLE.

*Standard 240V socket required

elumière GARDEN LIGHTING

BUY IT NOW

4 x SPOTLIGHT KIT

Includes:

4 x 2W Spotlights 1 x Transformer 1 x 10m Cable 3 x 1m Cable 3 x T-Piece Connectors

4 x DECK LIGHT KIT

Includes:

4 x 1W Deck Lights 1 x Transformer 1 x 10m Cable 3 x 1m Cable 3 x T-Piece Connectors

> C€ EXPANDABLE STARTER KIT MAXIMUM OF 12 LIGHTS!

WANT SOMETHING QUICK AND EASY? THE 'EXPANDABLE' STARTER KITS HAVE EVERYTHING YOU NEED - READY TO GO.

The ellumiere range features up to 12 lights per transformer in any configuration with no electrician required for installation. Fully waterproof and with a 2 year warranty, ellumiere is the easiest 12V 'Plug n Play' garden lighting system around.

Plug your transformer into the waterproof socket and this will convert 240V to 12V giving you a safe, easy and reliable mains powered LED lighting system in a flick of a switch.

Then when you're enjoying the beautifully illuminated surroundings and want to add more lights the expandable starter kits still has the capacity for another 8 lights and 37m of cable.

SEE PAGE 10-11 FOR SPECIFICATIONS

OR BUILD YOUR OWN...

A GREAT CUSTOM LIGHTING SYSTEM STARTS WITH GREAT PLANNING.

COMPLETE YOUR GARDEN LIGHTING IN 3 EASY STEPS



9

SELECT YOUR LIGHTS

Any style or size MAX 12 LIGHTS PER TRANSFORMER

Various lengths MAX 50M PER TRANSFORMER

& CABLES

Think about what type of lights you would like to have in your outdoor space. Choose from small spotlights to light up smaller plants or larger spotlights to highlight a beautiful tree. Bollard lights are a great addition to a driveway or path, and deck lights create a fantastic feature along the edges of decking or stairs.

Now you have your lights placed, it's time to work out your cables. Measure the distance between each light and back to your power source and write these measurements on your plan.

NO ELECTRICIAN REQUIRED



Plug in and enjoy IT'S THAT SIMPLE

You will need a T-Piece Connector for every light except the last light in your sequence. Indicate these on your plan.

Now measure the distance from your power supply to the first light and mark this on your plan.

Check the total length of all your cables does not exceed 50m.

Once you're home, simply connect them all up, turn them on, sit back and enjoy. It's that simple.





CONNEXT

elumière

STEP 1 - SELECT YOUR LIGHTS **GARDEN DECK LIGHT KIT**

WARM WHITE / STAINLESS STEEL / 1W LED

	1W DECK LIGHT KIT
Power	1W
Nominal Voltage	12V
Bulb type	LED Non-replaceable
Lumens	120 LUMENS
Cable Length	0.2m
Construction	Stainless Steel housing Heavy Duty Glass lens
Package contents	4 x 1W Deck Lights 1 x Transformer 1 x 10m Cable 3 x 1m Cable 3 x T-Piece Connectors
Hole required	32mm Ø
Product code	01EL200

	Ä
	WARM
_	LIGHT COLO TEMPERATU

 \bigcirc 2 PIN CONNECTOR

WEATHER PROOF RATING IP55





ADD A LITTLE SOMETHING EXTRA WITH A LIGHT SENSOR AUTOMATICALLY TURN YOUR LIGHTS ON & OFF AT NIGHT. SEE PAGE 19

STEP 1 - SELECT YOUR LIGHTS **GARDEN SPOTLIGHT KIT**

WARM WHITE / BLACK / 2W LED

2W SPOTLIGHT KIT

Power	2W
Nominal Voltage	12V
Bulb type	LED MR11
Lumens	170 LUMENS
Cable Length	0.5m
Construction	Black plastic housing
Package contents	4 x Small Spotlights 1 x Transformer 1 x 10m Cable 3 x 1m Cable 3 x T-Piece Connectors
Product code	01EL201











IDEAL FOR ILLUMINATING WATER FEATURES. PLANTS, SHRUBS, **ORNAMENTS & TREES.**

STEP 1 - SELECT YOUR LIGHTS **GARDEN SPOTLIGHT**

WARM WHITE / 2W LED STAINLESS STEEL / 2W LED (SMALL) / 3W LED (LARGE)





2W SPOTLIGHT

Power

Nominal Voltage Bulb type Lumens Cable Length Construction

Package contents

Adjustable head Product code

Requires

2W	3W
12V	12V
LED MR11	LED MR16
 170 LUMENS	250 LUMENS
0.5m	0.5m
Black plastic housing	Black plastic housi
1 x Light fixture with base & plastic spike	1 x Light fixture with & plastic spike
1 x Bulb	1 x Bulb
12V transformer (not included in pack and sold separately)	12V transformer (not included in pack and sold se
Yes	Yes
01EL062	01EL063



Available as a

Cable, 3 x 1m Cable, 3 x T-Piece Connectors

Product Code

STARTE

Starter Kit

01EL201

READY TO GO

All bollard & spotlights come complete with a base and a garden spike for different installation applications.

No limitations.

2W SMALL GARDEN SPOTLIGHT

3W LARGE GARDEN SPOTLIGHT

2W STAINLESS STEEL GARDEN SPOTLIGHT

01EL066

12 |



T	2W S/S
	2W
	12V
	LED MR11
	170 LUMENS
	0.5m
sing	Stainless steel housing
ith base	1 x Light fixture with base & stainless steel spike
	1 x Bulb
separately)	12V transformer (not included in pack and sold separately)
	Yes

01EL066



Includes: 4 x Small Spotlights, 1 x Transformer, 1 x 10m



ellumière CONNEXT



Make sure you only use Ellumiere replacement bulbs to ensure the system works properly.

Using Ellumiere bulbs ensures the brightness does not differ.

PERFECT FOR ILLUMINATING PATHWAYS, PLANTS AND SHRUBS.

3W STAINLESS STEEL GARDEN BOLLARD 3W BLACK GARDEN BOLLARD

STEP 1 - SELECT YOUR LIGHTS **GARDEN BOLLARD** WARM WHITE / BLACK / STAINLESS STEEL / 3W LED



ΤΟΡ TIP

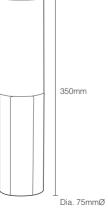
The bollard comes with a base which allows it to be

secured down. Alternatively, the base can be unscrewed and replaced with a metal spike.



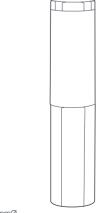
3W BOLLARD S/S

Power	3W	ЗW
Nominal Voltage	12V	12V
Bulb type	LED MR16	LED MR16
Lumens	40 LUMENS	40 LUMENS
Cable Length	0.5m	0.5m
Construction	Stainless steel housing	Black coated housing
Package contents	1 x Light fixture with base & metal spike	1 x Light fixture with base & metal spike
0	1 x Bulb	1 x Bulb
Requires	12V transformer (not included in pack and sold separately)	12V transformer (not included in pack and sold separately)
Product code	01EL081	01EL082






3W BOLLARD BLACK



350mm







You can customise your lights through different coloured bulbs and lenses. View full range of accessories on pages 22-25.

IDEAL FOR LIGHTING DECK AREAS, PATIOS, AND STEPS FOR STYLE & SAFETY. CAN BE MOUNTED BOTH VERTICALLY & HORIZONTALLY.



1W SMALL DECK LIGHTS (PACK OF 4)



WARM WHITE / 1W LED (PACK 4) / 2W LED (LARGE)





1W DECK LIGHT

Power	1W
Nominal Voltage	12V
Bulb type	LED Non-replaceable
Lumens	120 LUMENS
Cable Length	0.2m
Construction	Stainless steel housing Heavy duty glass lens
Package contents	4 x Light fixture
rackage contents	4 x Bulb
Requires	12V transformer (not included in pack and sold separately)
Hole required	32mm Ø
Product code	01EL091





Available as a Starter Kit

Product Code

01EL200

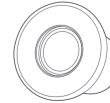


2W DECK LIGHT

	2W
	12V
	LED MR11
	170 LUMENS
	0.2m
_	Stainless steel housing Heavy duty glass lens
	1 x Light fixture
	1 x Bulb
	12V transformer (not included in pack and sold separately)
	48mm Ø

01EL092





67mm

Includes: 4 x 1W Deck Lights, 1 x Transformer, 1 x 10m Cable, 3 x 1m Cable, 3 x T-Piece Connectors





NEW! Our **0.2m cable** is ideal to use with small decking lights which enables easy acccess to connectors.

STEP 2 - CHOOSE CONNECTORS & CABLES **CABLES & CONNECTORS**

0.2M / 1M / 2M / 5M / 10M CABLES / T-PIECE CONNECTOR





EXTENSION CABLE

Length	0.2m	/ 1m / 2m / 5m / 10
UV Resistant	Yes	
Material	PVC	
Outdoor Use	Yes	
Connections	1 Mal	e / 1 Female
Cable Diameter	1mm ³	
	0.2m	02EC200
	1m	02EC001
Product Code	2m	02EC002
	5m	02EC005
	10m	02EC010

AUTOMATIC LIGHT SENSOR

AUTOMATICALLY TURN YOUR LIGHTS ON & OFF AT NIGHT. FEATURES A 4 OR 6 HOUR TIMER FUNCTION, POSITION BEFORE FIRST LIGHT. INCLUDES A MALE TO MALE CONNECTOR CABLE.

	AUTOMATIC LIGHT SENSOR
Max Power	100W
Nominal Voltage	12V
UV Resistant	Yes
Material	Black plastic housing
Outdoor Use	Yes
Product Code	02EC020

0.2M / 1M / 2M / 5M / 10M EXTENSION CABLE

COMPLETE YOUR CUSTOM GARDEN LIGHTING DESIGN WITH OUR EASY TO INSTALL PLUG 'N' PLAY WIRING & CONNECTORS.



T-PIECE CONNECTOR 0m -Yes Plastic Yes 1 Male / 2 Female

02EC003

BEST

SO SIMPLE!

The automatic light sensor is a must for every installation, it turns your lights on andoff for you.



STEP 3 - GRAB A TRANSFORMER OUTDOOR TRANSFORMER

72W / 6000MA TRANSFORMER



EXTENSION CABLE

Power	72W / 6000 mA	
Output Voltage	12V	
Input Voltage	240V	
UV Resistant	Yes	
Material	Black plastic housing	
Outdoor Use	Yes	
Cable Diameter	1mm ³	
Product Code	02ET072	

NOW COMES THE EASY BIT.

HANDY HINT

Make sure you tighten the plug connection collars to make sure connections are watertight.

Also, don't loosen the O-Ring.

72W OUTDOOR TRANSFORMER FULLY WATERPROOF TRANSFORMER. UP TO 12 LIGHTS & 50M OF CABLE PER TRANSFORMER.



- ____
- ____
- _____
- _____





MR11 WARM WHITE BULB EL02EB011

PACH

MR11 COOL WHITE BULB EL02EB111

GET YOUR NEW OR REPLACEMENT BULBS FOR SMALL AND LARGE SPOTLIGHTS, BOLLARD LIGHTS AND LARGE DECK LIGHTS.



ACCESSORIES BULBS

WARM WHITE / COOL WHITE

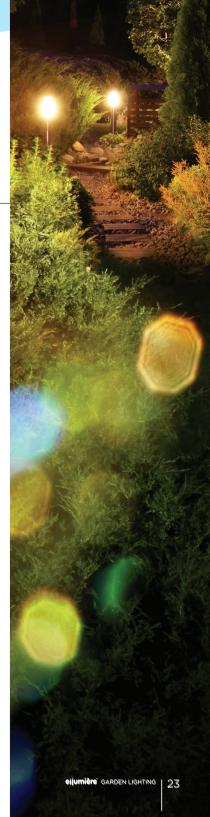
	MR11	
Power	2W	
Nominal Voltage	12V	
Bulb type	LED	
Kakin anting (K)	WARM WHITE 3000K	
Kelvin rating (K)	COOL WHITE 6000K	
Package contents	4 x Bulbs	
Requires	12V transformer (not included in pack and sold separately)	
Suitable for	Small spotlight & Large deck light	
Product code	WARM WHITE 02EB011 COOL WHITE EL02EB111	

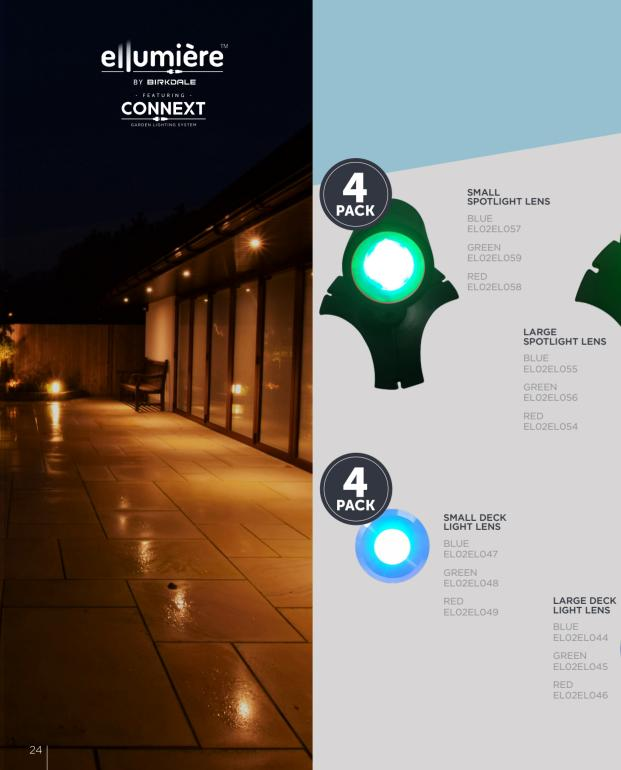




MR16

	ЗW
	12V
	LED
	WARM WHITE 3000K
	COOL WHITE 6000K
-	4 x Bulbs
_	12V transformer (not included in pack and sold separately)
_	Large spotlight & Bollard light
_	WARM WHITE EL02EB016
	COOL WHITE EL02EB116







EL02EL044

RED EL02EL046





ACCESSORIES

LENSES

BLUE / GREEN / RED CUSTOMISE YOUR SYSTEM AND MAKE YOUR GARDEN STAND OUT THROUGH DIFFERENT COLOURED LIGHTS.

	SMALL SPOTLIGHT LENS	LARGE SPOTLIGHT LENS	SMALL DECK LIGHT LENS	LARGE DECK LIGHT LENS
	BLUE	BLUE	BLUE	BLUE
Colour	GREEN	GREEN	GREEN	GREEN
	RED	RED	RED	RED
	EL02EL057	EL02EL055	EL02EL047	EL02EL044
Product code	EL 02EL 059	EL02EL056	EL02EL048	EL02EL045
1 Todaet code	LEGELLOGO	LEGELLOGO	LEGELLO IO	220222010







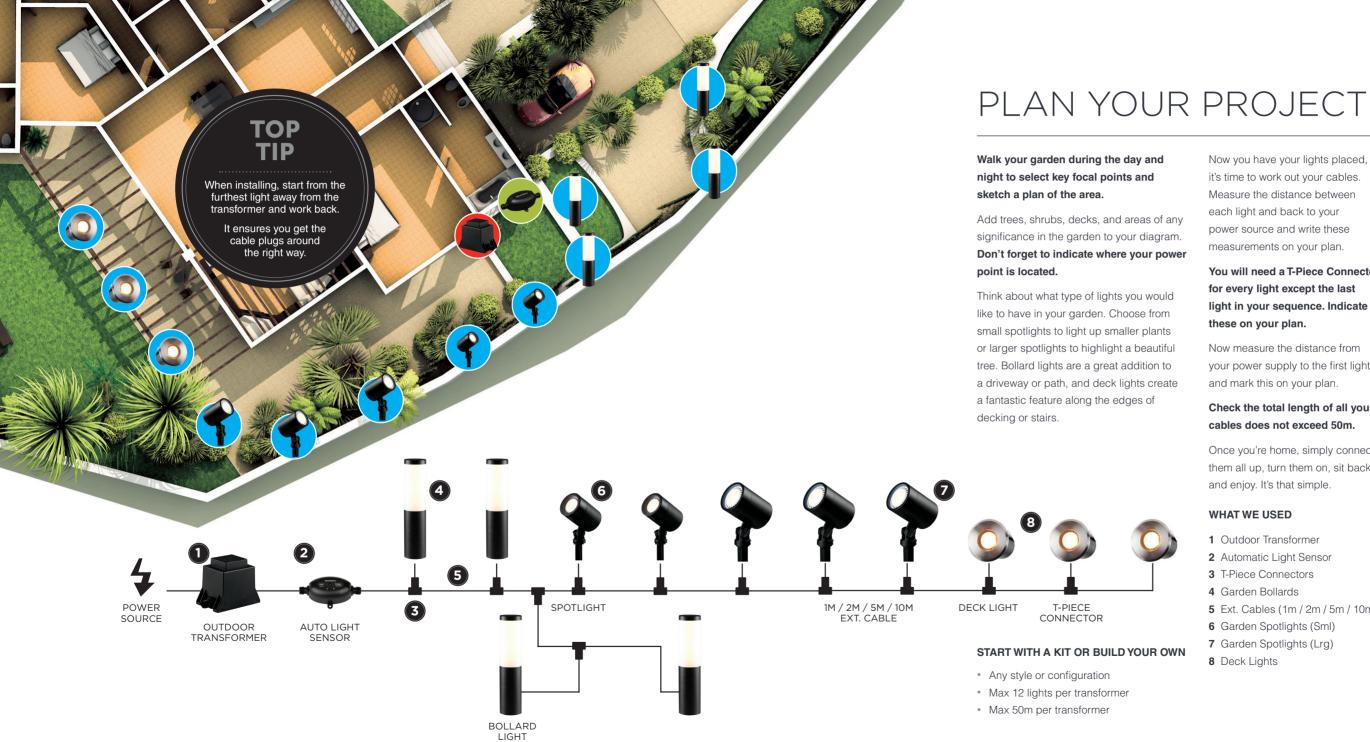


IT IS AMAZING HOW STUNNING YOUR GARDEN CAN LOOK WITH THE ADDITION OF A FEW WELL PLACED LIGHTS.



BIRKDALESALES.COM





Now you have your lights placed, it's time to work out your cables. Measure the distance between each light and back to your power source and write these measurements on your plan.

You will need a T-Piece Connector for every light except the last light in your sequence. Indicate these on your plan.


Now measure the distance from your power supply to the first light and mark this on your plan.

Check the total length of all your cables does not exceed 50m.


Once you're home, simply connect them all up, turn them on, sit back and enjoy. It's that simple.

WHAT WE USED

- 1 Outdoor Transformer
- 2 Automatic Light Sensor
- 3 T-Piece Connectors
- 4 Garden Bollards
- **5** Ext. Cables (1m / 2m / 5m / 10m)
- 6 Garden Spotlights (Sml)
- 7 Garden Spotlights (Lrg)
- 8 Deck Lights



MAKE A START. **PLAN YOUR PROJECT** COMPLETE YOUR GARDEN LIGHTING IN 3 EASY STEPS



NO ELECTRICIAN REQUIRED. IT'S THAT SIMPLE

HOW DOES YOUR GARDEN GLOW?



Birkdale Sales Granville House, The Heights Business Park, Ibstone Road. Stokenchurch. Buckinghamshire, HP14 3BG Tel: 0345 450 9000 Fax: 0345 450 9085 Email: mail@birkdalesales.com Web: www.birkdalesales.com



GARDEN LIGHTING SYSTEM